References:

- 1. Helm RE, Klausner JD, Klemperer JD, Flint LM, Huang E. Accepted but unacceptable: peripheral IV catheter failure. J Infus Nurs. 2015 May-Jun; 38(3):189-203
- 2. Loveday HP, Wilson JA, Pratt RJ, Golsorkhi M, Tingle A, Bak A, Browne J, Prieto J, Wilcox M, UK Department of Health. epic3: national evidence-based guidelines for preventing healthcare-associated infections in NHS hospitals in England. J Hosp Infect. 2014 Jan;86 Suppl 1:S1-70.
- 3. Rosenthal VD, Udwadia FE, Kumar S, Poojary A, Sankar R, Orellano PW, Durgad S, Thulasiraman M, Bahirune S, Kumbhar S, Patil P. Clinical impact and cost-effectiveness of split-septum and single-use prefilled flushing device vs 3-way stopcock on central line-associated bloodstream infection rates in India: a randomized clinical trial conducted by the International Nosocomial Infection Control Consortium (INICC). Am J Infect Control. 2015 Oct 1;43(10):1040-5.
- 4. Infusion Nurses Society. Infusion Nursing Standards Practice. J Infus Nurs. 2021.
- 5. Keogh S, Marsh N, Higgins N, Davies K, Rickard C. A time and motion study of peripheral venous catheter flushing practice using manually prepared and prefilled flush syringes. J Infus Nurs. 2014 Mar-Apr;37(2):96-101.
- 6. Hadaway L. Technology of flushing vascular access devices. J Infus Nurs. 2006 May-Jun;29(3):137-45.
- 7. The Joint Commission. 2008 National Patient Safety Goal Hospital Program. Available at www.jointcommission.org/patientsafety/nationalpatientsafetygoals.htm. Accessed September 21, 2007.
- 8. Bertoglio S, Rezzo R, Merlo FD, Solari N, Palombo D, Vassallo F, Beltramini S, DeMaria A. Pre-filled normal saline syringes to reduce totally implantable venous access device-associated bloodstream infection: a single institution pilot study. J Hosp Infect. 2013 May:84(1):85-8
- 9. Saliba P, Cuervo G, Hornero A, De Carli G, Marani A, Puro V, Felisa López A, Iftimie S, Castro A, Diaz-Brito Fernandez V, Alvarez Moya MC, Jimenez De La Rosa C, Martínez-Sánchez J, Jimenez E, Carratalà J, Pujol M. The impact of flushing with pre-filled saline syringes on the incidence of peripheral venous catheter failure: A quasi-experimental study. J Vasc Access. 2020 Jul-21(4):490-496
- 10. Keogh S, Shelverton C, Flynn J, Mihala G, Mathew S, Davies KM, Marsh N, Rickard CM. Implementation and evaluation of short peripheral intravenous catheter flushing guidelines: a stepped wedge cluster randomised trial. BMC Med. 2020 Sep 30;18(1):252.

Disclaimer: The information provided herein is not meant to be used, nor should it be used, to diagnose or treat any medical condition. All content, including text, graphics, images and information etc., contained in or available through this literature is for general information purposes only. For diagnosis or treatment of any medical condition, please consult your physician/doctor. Becton Dickinson India Private Limited and or its affiliates, its employees are not liable for any damages/claims to any person in any manner whatsoever.

Becton Dickinson India Private Limited

5th & 6th Floor, Signature Tower -B, South City - 1, Gurgaon-122001 Tel: 91-124- 4124300, Fax: 91-124-2383224/5/6







BD PosiFlushTM Pre-Filled Syringe

BD PosiFlushTM syringes are terminally sterile and manufactured to provide clinical benefits to help improve patient care



IV catheter-related complications put patients at risk and needlessly increase the cost of care

60% to 90% of hospitalised patients require an IV catheter during their hospital stay and it is the most common way to administer medication in healthcare facilities. However, IV catheter failure may cause pain, dissatisfaction, extended length of care and vein depletion.

Did you know?



60-90% of all patients admitted to hospital receive a vascular access device¹



Around **40%** of healthcare-associated bloodstream infections in Europe are catheter related²



The additional cost of catheter-related infections per patient in an Indian study was estimated at \$3846³



Normal saline flushes performed once daily maintain peripheral intravenous catheter patency⁴



International guidelines recommend to use pre-filled saline syringes to flush vascular access devices

Infusion Nurses Society (INS) recommendations for Vascular Access Device flushing⁴:

- Flush all vascular access devices with sterile preservative-free 0.9% sodium chloride.
- Flush prior to each infusion to access catheter function and prevent complications.
- Flush after each infusion to clear the infused medication from the catheter lumen, reducing the risk of contact between incompatible medications.
- Lock the device after completion of the final flush to decrease the risk of intraluminal occlusion and catheter-related bloodstream infections.
- Commercially available pre-filled syringes may eliminate contamination, reduce the risk of infections and save staff time for syringe preparation.

Pre-filled saline syringes can help improve outcomes

Doing so follows best practice recommendations for catheter maintenance and is aligned with international guidelines.^{1,4}



Using flush solutions to maintain the patency of catheters is an essential component of a strategy for preventing catheter-related complications.⁴



Using a pre-filled saline syringe is recommended to reduce the risk of catheter-related bloodstream infections (CRBSI) and to prevent syringe-induced blood reflux.⁴



Use sterile normal saline for injection to flush and lock catheter lumens that are accessed frequently.²

Our fully automated manufacturing and inspection process eliminates variability in BD PosiFlush™ syringes



Manufacturing quality and reliability

Our fully automated system thoroughly inspects every BD PosiFlush™ syringe. Our unique process has multiple vision systems, sensor systems and machines that look for particulate and other defects. Additional inspections ensure that every single syringe meets visual, dimensional, functional and laboratory specifications.



A no-hands manufacturing process, from start to finish

An automated, end-to-end, sterile, closed-loop manufacturing process eliminates human contact. Most pre-filled flush manufacturers in the market use a manual or semi-automated process, which allows for a higher risk of human error.

The BD PosiFlush™ closed loop manufacturing system has allowed us to manufacture over 14 billion BD PosiFlush™ Sterile Path Syringes.



Saline and syringes

Our ownership of saline compounding and syringe production ensures quality and consistency in supply.

Using a fully automated production process from start to finish limits interruptions in production due to lapses in the supply chain, and allows a manufacturer to have control over all steps involved in making pre-filled syringes, such as:

- Quality of the raw materials
- Optimized syringe design for flushing
- Extended shelf-life
- Formulation

BD PosiFlushTM: designed and manufactured to help clinicians deliver optimal patient care

Save Healthcare Professionals valuable time



The convenient alternative to manual flushing. Pre-Filled Saline Syringes can save time vs. manually prepared flush syringes, clinical evidence has shown a mean difference of 49 seconds per flush.⁵

Reduce catheter-related bloodstream infections (CRBSIs)



Pre-filled Syringes have been shown to reduce catheter-related bloodstream infection (CRBSI) by up to 60% when switching from manually prepared to pre-filled syringes.³

Helps prevent touch contamination



Luer-lokTM tip cap ensures closure integrity for the 3 years shelf life, **helping prevent touch contamination**.

Help avoid medication errors



Clear labeling and bar-coding supports easy identification of syringe volume, lot number and expiration date.

Convenient individually wrapped syringes



Easy to open packaging with individually wrapped syringes in an internal box with 3 years shelf life. Simplifying inventory management and allowing for convenient placement on shelves.

BD PosiFlushTM:

Designed to prevent contamination

Retention ring and breakloose contamination prevention

BD PosiFlushTM
syringes do not
allow the fluid
to enter a
non-sterile area
of the syringe

BD PosiFlush™
syringes prevent
contamination
during
breakloose or
aspiration due to
presence of
retention ring

Pulling the plunger back behind its original parking place could contaminate the solution. This can happen during initial plunger breakloose or aspiration to confirm patency.

BD PosiFlushTM is designed to prevent syringe contamination during initial aspiration in order to increase safety for your patients.

BD PosiFlushTM: Designed to eliminate

Designed to eliminate syringe-induced reflux*

What is syringe-induced blood reflux?

Syringe-induced blood reflux occurs during a flush procedure when the rubber stopper meets the end of the syringe. Since it is rubber, it will compress and rebound when pressure is released; creating a vacuum that draws blood back into the catheter.⁶

How do I overcome syringe-induced blood reflux?

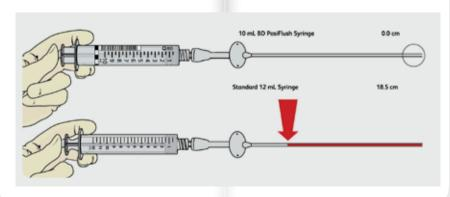
To overcome syringe-induced blood reflux use a pre-filled syringe for catheter ushing that is designed to overcome this problem.⁶

Positive displacement valves address disconnect reflux, not syringe-induced reflux.

BD PosiFlushTM syringes are designed to eliminate syringe-induced blood reflux.*

BD PosiFlushTM syringes are designed to eliminate syringe-induced blood reflux*, enhancing catheter maintenance protocols.

Graphic depicts the average amount of blood aspirated int the catheter upon completion of flush procedure if positiv pressure technique is not correctly applied.




*Average reflux as measured in 4Fr PICC; data on file at BD

BD PosiFlushTM:

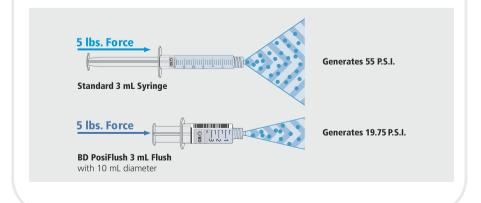
Designed to lower the risk of catheter damage

BD PosiFlush™ pre-filled saline syringes available in 3 sizes, all with standard 10 mL syringe diameter.




Consistent 10 mL diameter designed to lower the risk of catheter damage

Syringe size has an impact on the risk of catheter damage. Smaller diameter syringes generate greater amounts of pressure than larger diameter syringe.⁶ Choose any size BD PosiFIush™ saline syringe for lower pressure due to the 10 mL syringe diameter (as compared to standard syringes). All BD PosiFIush saline syringes assure compliance with PICC manufacturer recommendations for flushing with a 10 mL diameter syringe.



Designed to meet your needs



BD PosiFlushTM Syringes are designed to

Improve patient outcomes

Unique syringe design

- Terminal sterilization for maximum sterility assurance level (SAL 10⁻⁶) of solution and fluid path
- Designed to minimize syringe-induced blood reflux*
- Designed to prevent solution from entering a non-sterile area of the syringe**

Reduce the risk of medication errors

Clear labeling

- Greater visibility of syringe contents
- Bold print for clarity
- Color and bar coded for easy identification and verification
- Addressed the joint commission's requirement for medication labeling⁷

Reduce the risk of catheter damage F

Standard 10 mL syringe diameter

- Generates significantly lower pressure (PSI) compared to standard 3 mL syringe*
- All sizes comply with PICC manufacturer flushing recommendations

Reduce waste and costs

b Stubby syringe profile

Selecting smaller size syringes (3,5 mL) for peripheral lines:

- Reduces storage and disposal coasts
- Minimizes environmental waste

BD PosiFlush™ is backed by science

BD consistently engages with experts to generate relevant evidence that addresses issues providers and patients face

0

0



Keogh Observational Study⁵

Demonstrates the use of BD PosiFlush™ pre-filled syringes can significantly reduce overall administration time by 49 seconds.



Bertoglio Clinical Study⁸

Showing the effectiveness of BD PosiFlush™ pre-filled syringes in reducing totally implantable venous access device associated CRBSI by 57%.



Saliba Clinical Study⁹

Shows that use of BD PosiFlush™ pre-filled syringe significantly reduce peripheral venous catheter failure (57% vs 43.3%) and increased catheter dwell time.





Shows the use of split septum connectors and BD PosiFlushTM pre-filled syringes is cost-effective and associated with a significantly lower CLABSI (65%) rate compared with the use of 3-way stopcocks and manually filled flush.

Keogh Clinical Study¹⁰



Demonstrates the effectiveness of post-insertion PIVC flushing according to recommended guidelines by reducing PIVC failure rate (30% vs 22%) and reducing total costs.



Average reflux as measured in 4Fr. PICC; data on file at B

^{**} Data on file at BD

BD Vascular Access Management

BD PosiFlush [™] is a critical part of an integrated approach designed to help reduce complications and improve patient care

BD VAM assessments establish the baseline

Our clinical experts utilize proprietary tools and proven methodology to conduct assessments of your vascular assess practices, products and policies across care settings.



Evidence-based recommendation provide a road map to success

We use these assessments to develop detailed, customized recommendations to help you standardize and align to clinical best practices, industry guidelines and your own initiatives and goals.



Products and technologies for every point on the vascular access continuum

From device selection and placement through care and maintenance,



we offer best-in-class products and technology designed to help your clinicians protect their patients fro vascular access complication

BD VAM training and education for technique, proficiency and compliance

Our clinical consultants can work with you to implement training and education programs that will comply with your policies and support evidence based best practices.

- Advance clinical skills and knowledge for every point for care
- Standardize aseptic practice techniques across care settings
- Stay compliant with the latest INS standards and CDC guidelines



Customized learning sessions



Ongoing product in-service training



Please consult product labels and inserts for any indications, contraindications, hazards, warnings, precautions and directions for use.

BD offers a comprehensive flush portfolio to meet your patient's needs

BD PosiFlush™ Pre-Filled Saline Syringe

The type and size of catheter, age of the patient and type of infusion therapy being given should determine the flush volume being used in order to properly maintain patency and prevent contact between incompatible medications.



BD PosiFlush™ Externally Sterile (XS) Saline Flush Syringe

BD PosiFlush™ Externally Sterile (XS) Saline Flush Syringe is terminally sterilised in its peel pouch, enabling it to be aseptically presented to a sterile field. Typically used in oncology, interventional radiology and critical care, the syringe supports applications such as PICC or CVC insertions.



BD PosiFlush™ Heparin Lock Flush Syringe

This syringe is intended for maintenance of catheter patency only, by locking vascular access devices.



Ordering Information

CAT No.	Description	Box/Case
BD PosiFlush™ Pre-Filled Saline Syringe, all with 10 mL diameter		
30657371	BD PosiFlush™ SP - 3mL	30/Box 480/Case
30657471	BD PosiFlush™ SP - 5mL	30/Box 480/Case
30657571	BD PosiFlush™ SP - 10mL	30/Box 480/Case
BD PosiFlush™ XS Normal Saline Syringe		
306572	BD PosiFlush™ XS - 10mL	30/Box 240/Case
BD PosiFlush™ Heparin Lock Flush Syringes		
306413	3 mL BD PosiFlush™ Heparin Lock Flush Syringe, 30 usp units/3 mL (10 usp units/mL)	30/Box 480/Case
306414	5 mL BD PosiFlush™ Heparin Lock Flush Syringe, 50 usp units/5 mL (10 usp units/mL)	30/Box 480/Case
306423	3 mL BD PosiFlush™ Heparin Lock Flush Syringe, 300 usp units/3 mL (100 usp units/mL)	30/Box 480/Case
306424	5 mL BD PosiFlush™ Heparin Lock Flush Syringe, 500 usp units/5 mL (100 usp units/mL)	30/Box 480/Case